Skype for Business Phone Quick Guide

Using the phone:

- Dial four digits to/from other campus phones
- Dial 7 or 10 digits for outside calls; it is no longer necessary to dial 9 for an outside line or 1 for long distance
- To set Favorites on Phone, set them as Favorite in Skype for Business on computer

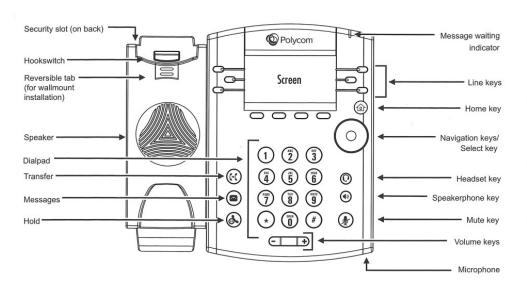
Accessing Voice Messages

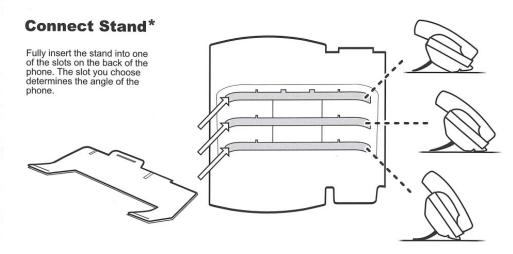
- Press the Messages button on the phone (left side of phone, second button from bottom)
 OR
- Select Message Center in Software Screen area of phone
- Enter voice mail password
 - o Received via email when set up
 - o PIN is set as 12+extension
 - Required to change PIN at first log on
- Access voice message either by dialing the message center or by accessing email
 - A voice message deleted in email deletes message from Message Center
 - A voice message deleted from Message Center deletes from email

Emergency Calls

- Dial 911 from phone set
- Location information shows in Skype (i.e. BT 1st Fl)

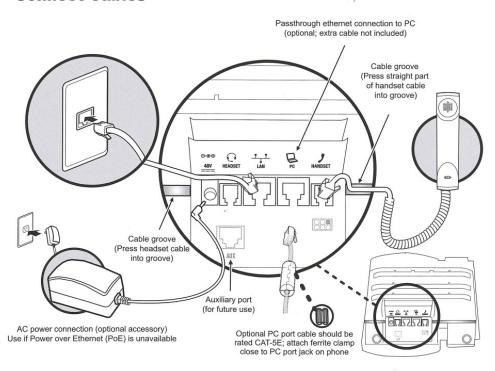
Features





*For wallmount installation, an optional accessory is available. For more information, contact your reseller.

Connect Cables



Connect Optional Headset

